

Morphing and scaling approach for generating standard and non standard percentile human Body FE models

About the Client

The client is the Bio Mechanics Group from the Research and Development (R & D) Department of a North America based Automotive OEM.

The Automotive OEM is also a part of the Global Human Body Consortium.

The Challenge

Finite element (FE) based Human Body Models play an important role for occupants and pedestrians in the field of automotive crash and safety. At the time, only 50th percentile occupant and pedestrian FE Human Body Model available for safety evaluation. The 95th, 5th, 6 year old and other non standard percentile human body models (HBM) were not available. DEP was called to derive the 95th, 5th and 6 year old HBMs based on upon data agreed from literature and viewpoints of members from the global HBM Consortium. The start point for the project was the 50th percentile occupant and pedestrian HBM.

The Solution

For the set scope of work, engineers from DEP worked closely with the client's Bio Mechanics group and came up with FE Model Morphing and scaling as a possible approach. Broad literature study was undertaken together with client team to indentify inertia and scale factors in all directions, and target mass for the 95th, 5th and 6 year old human body segments. Strategy was charted out for both occupant and pedestrian HBMs based on the literature study. The approach of applying morphing and scaling was discussed within the Bio Mechanics group at the automotive OEM and then at consortium level for generating standard and non standard percentile HBM's.

The DEP MeshWorks platform (Fig. 1) was used to generate 95th, 5th and 6 year old HBMs (Occupant and Pedestrian) from the 50th percentile HBM. DEP MeshWorks had already proven its strength in the morphing and parameterization of FE models with the global automotive OEMs.

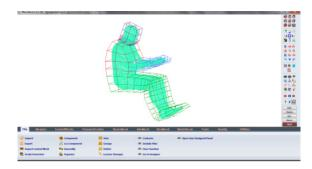


Fig. 1



The DEP Edge

The DEP MeshWorks driven approach of Morphing and Scaling for generating other standard and non standard HBM's in a systematic yet quick process helped the client's Bio Mechanics group carry forward their research objectives in the area of automotive crash and safety.

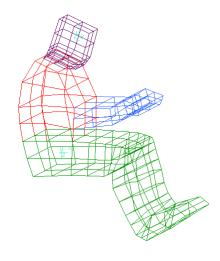


Fig2. Control Blocks with LCS

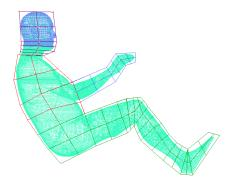


Fig.3 Morphing/Scaling Skull Segment

The concept of Control Block based morphing and scaling with reference to local co ordinate system established at HBM Segment CG was applied systematically across HBM segments. The input HBM model was in LS DYNA format. After morphing the mass, CG location and volume of HBM segments were checked against the data from literature. The HBM model output from MeshWorks closely matched the data in the literature and was approved by the Bio Mechanics group and the Global HBM consortium. The 95th, 5th and 6 year old morphed output FE model behavior was checked by the R&D group using standard vehicle level NCAP and pedestrian load cases.

This methodology of morphing and scaling can be extended beyond to generating even other non standard percentile HBM's.

Read more online at **www.depusa.com**

